
Rinnai


Mains pressure indoor stainless steel coiled cylinders


This diagram is provided to assist you to identify parts if replacement is necessary. Contact your place of purchase or the manufacturer to enquire about parts, availability and/or service.















* To determine if manufactured Jul 2021 onwards refer to the date of manufacture on the cylinder label. Cylinder will also have the following spares label attached to highlight that the element replacement is the Kawai element.

PART NO DESCRIPTION

30060 ENAMEL 2KW
30061 ENAMEL 3KW
30062 STAINLESS STEEL 2KW
30063 STAINLESS STEEL 3KW
(* includes element seal & backnut)